King George Stn 210m away from the Subject

00 Ave

101 Ave

SUBJECTS

a

raser Hwy

STRATEGIC HIGH-RISE DEVELOPMENT SITE

AREA: SURREY CITY CENTRE

ADDRESS:

10024 Whalley Blvd. + 13691 100 Ave., Surrey, BC

SIZE:

R

0.44 Acres (19,166 Sq.ft.)

PRICE: \$6,750,000



HOMELIFE ADVANTAGE REALTY (CENTRAL VALLEY) LTD.

Joe Varing - Personal Real Estate Corporation Ltd. 604.565.3478 | info@varinggroup.com

360-3033 Immel Street, Abbotsford, BC V2S 6S2

locument has been prepared by Varing Marketing Group arketing and general information only. Varing Marketing espect thereto. Interested parties sh independent investigations and enquiries as to the ownership and condition of the property and its suitability for any particular purpose. Not intended to cause breach of existing agency agreement.

PROPERTY DESCRIPTION

CIVIC ADDRESS: 10024 Whalley Blvd. + 13691 100 Ave., Surrey, BC

SIZE: 0.44 Acres (19,166 Sq.ft.)

PRICE: \$6,750,000

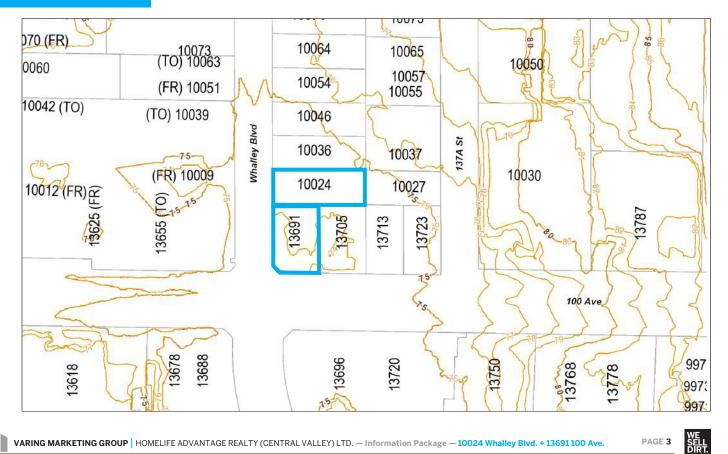
OPPORTUNITY:

- Strategic property High Rise Development Site.
- Potential for 7.5-9 FAR.
- Assembly may be required, see map on pg.5.
- Ownership map available of the ownership within the block.
- The subject property is only 210 meters away from King George Sky Train Station.
- 30+ active development applications in the immediate area.

AERIAL VIEW

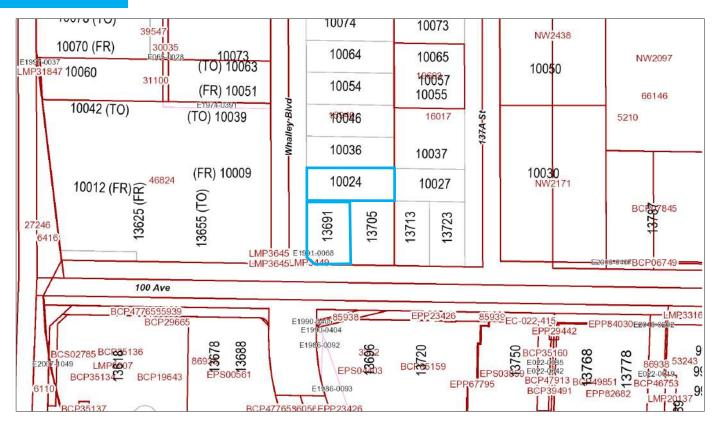


TOPOGRAPHY



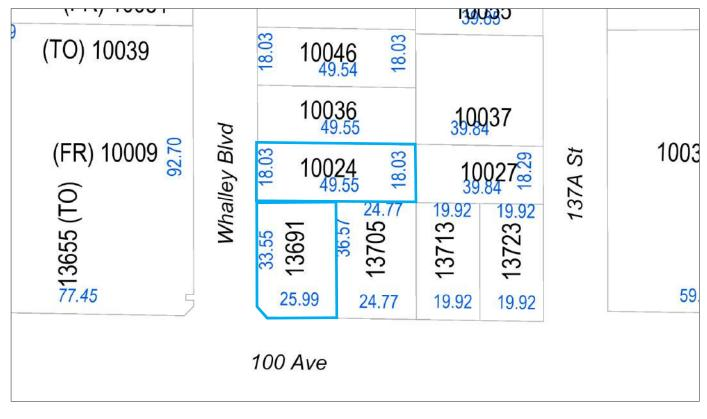
PAGE 3

LEGAL VIEW

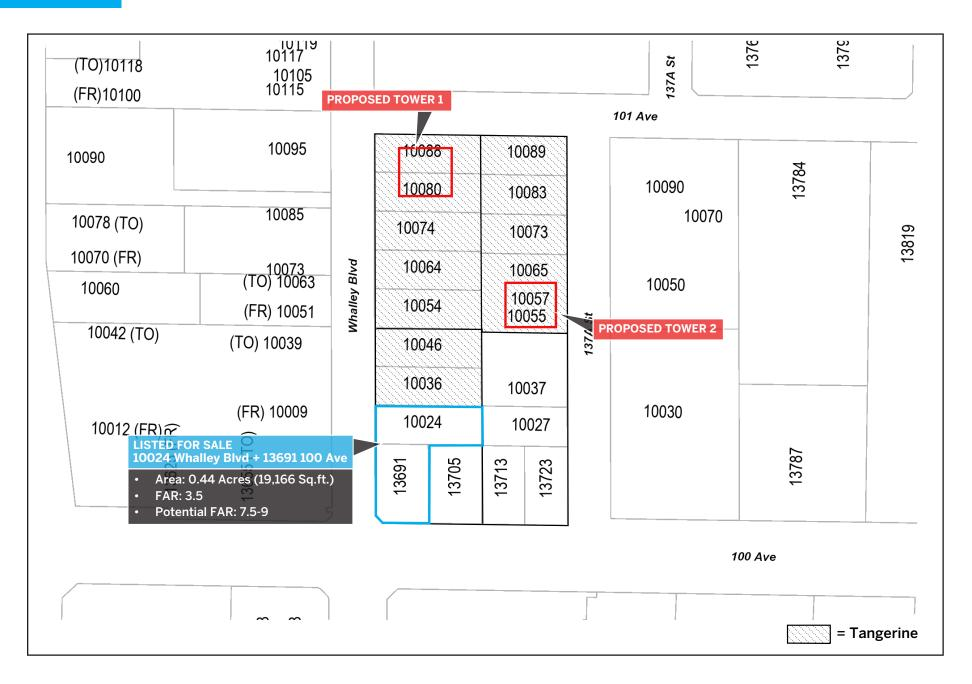


DIMENSIONS

SUBJECT DIMENSIONS SHOWN IN METERS



AREA MAP



WE SELL DIRT

What's your property worth?

If you're considering the sale of a property this year, please call/text for an assessment 236.866.6036 or email at team@varinggroup.com





604.565.3478 | WESELLDIRT.CA | info@varinggroup.com DEVELOPMENT+INVESTMENTLAND REAL ESTATE SPECIALISTS